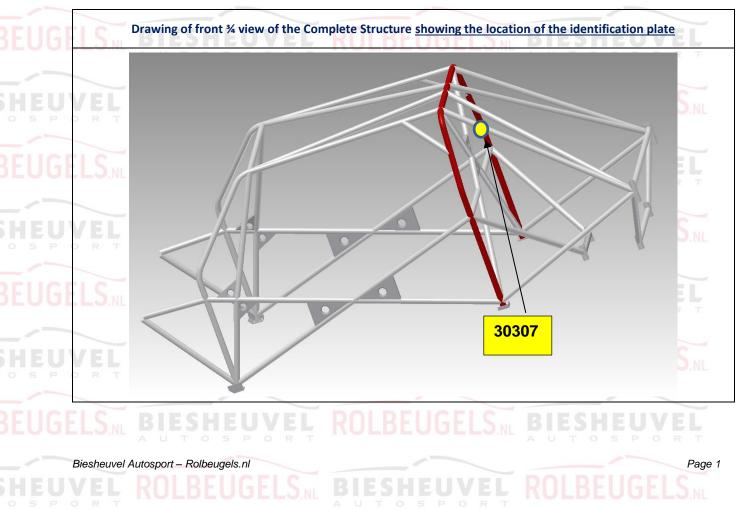


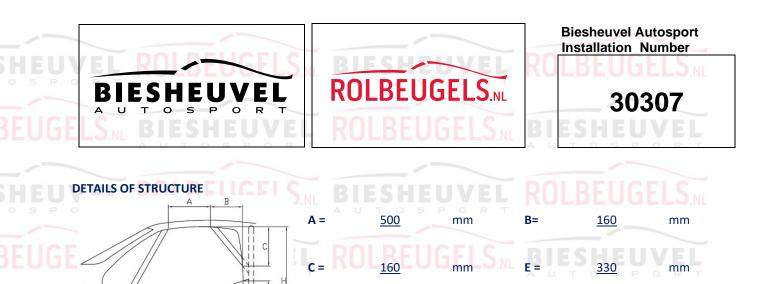
UVEL ROLSAFETY CAGE SPECIFICATION UGELS

Biesheuvel Autosport is a KNAF certified company for installations off roll-bars This roll bar is built in under Annexe J artikel 253 self construction

HEU	Safety Cage Manufacturer	Biesheuvel Autosport ROLBEUGELS
0 S P	Address	Rijksweg 37
BEUGI		4255 GE Nieuwendijk
	AUTOSPOR	Netherlands
HEU	Phone n° + Email	0031 183 403400 info@biesheuvel.nl

LIGE	The struct	ure shown on this form is man	ufactured	for the following vehicle: Ins	stallation date; 07-01 202	VEL
	Make	BMW TOSPOR	Model	E 46 COUPE	Year/Model Identifier	<u>2001</u>
EU	Vehicle Homologation Number(s)* *if applicable		NIL A	<u>N/A</u> SHEUVEL	ROLBEUGI	ELS.NL







<u>900</u>

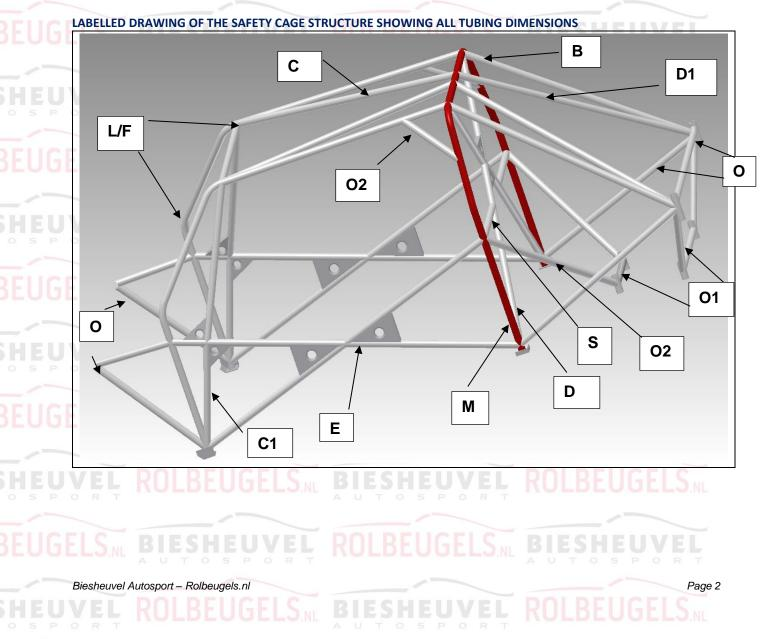
mm

(E is highest figure only)

Ε

H =

Weight of Safety Cage, inc. fastenings	<u>45</u>	kg		
D R T	AUTO	SPOR	र T	







Biesheuvel Autosport Installation Number 30307

All Dimensions <u>+</u> 0.1	.mm	Show location of each type on drawing					
Tube / Member	Label	Grade of Steel	External Diameter (OD)	Wall Thickness	Min. Tensile Strength		
Main Rollbar	M	E235EN/10305-1	45.0 mm	2.5 Mm	480 N/mm ²		
Front/Lateral Rollbar	<u>L/F</u>	E235EN/10305-1	40.0 mm	2.0 Mm	480 N/mm ²		
Backstays	<u>B</u>	E235EN/10305-1	40.0 mm	2.0 Mm	480 N/mm ²		
Main rollbar Diagonal members	D	E235EN/10305-1	40.0 mm	2.0 Mm	480 N/mm ²		
Backstay Diagonal members	D1	E235EN/10305-1	040.0 P mm R	2.0 Mm	480 N/mm ²		
Roof Reinforcements	CI	E235EN/103050-1	40.0 mm	2.0 Mm	480 N/mm ²		
Doorbars	<u>Е</u>	E235EN/10305-1	40.0 mm	2.0 Mm	480 N/mm ²		
Windscreen Pillar Reinforcements	<u>C1</u>	E235EN/10305-1	40.0 mm	2.0 Mm	480 N/mm ²		
Harness Bar	<u>s</u>	E235EN/10305-1	40.0 mm	2.0 Mm	480 N/mm ²		
OPTINAL TUBES	01	DIN2391 25CRM	25.0 ^P mm ^R	1,5 Mm	700 N/mm ²		
OPTINAL TUBES	0	E235EN/103050-1	40.0 mm	2.0 Mm	480 N/mm ²		
LS.NL BIES	02	DIN2391 25CRM04	30.0 mm	1.5 Mm	700 N/mm ²		
			mm	Mm	N/mm ²		
VEL ROLB	EUGE	LSN BIES			N/mm ²		
DRT		A U T	OSPOR mm	mm	N/mm ²		
Total length			2000 mm	15 m maximum	IIIVEI		

Biesheuvel Autosport - Rolbeugels.nl





Page 3



BEUGELS.NL BIESHEUVEL ROLBEUGELS.N

PHOTO 1 FRONT ¾ VIEW OF CAGE

РНОТО 3

VIEW FROM SIDE OF CAR

REAR ¾ VIEW OF CAGE



PHOTO 4 MAIN ROLLBAR TO FLOOR ATTACHMENT





PHOTO 6 FRONT ROLLBAR TO FLOOR ATTACHMENT



BIESHEUVEL

Page 4

Biesheuvel Autosport - Rolbeugels.nl





PHOTO 10 ANTI-INTRUSION DOORBAR - DRIVER



Chassis Identification Number



PHOTO 11 ANTI-INTRUSION DOORBAR - CO-DRIVER





Page 5

Biesheuvel Autosport - Rolbeugels.nl




PHOTO 12

PHOTO 17

OTHER DETAILS OF CAGE



SHOULDER HARNESS ATTACHMENT - CO DRIVER



PHOTO 14 LOCATION OF INDENTIFICATION PLATE



РНОТО 16 DETAILS OF INDENTIFICATION PLATE



PHOTO 18 OTHER DETIALS OF CAGE





Page 6



Biesheuvel Autosport - Rolbeugels.nl

		Biesheuvel Autosport Installation Number
BIESHEUVE	ROLBEUGELS.NL	RULBEUGELS
GELS _M BIESHEU	VEL ROLBEUGELS	BIESHEUVEL
V.I.N. or Chassis Identification Num	wBSBL91020JP79780	ROI BELIGELS
Safety cage identification Number	30307	
 was constructed and installed in has been manufactured so th requirements and welded and demo Homologation Regulations for Safety 	ure described on this form and fitted to the n accordance with the specifications and des nat all aspects of the Safety Cage design, puntable joints and mountings, will be in conf	ign shown herein. including configuration and streng ormity with the requirements of the F
Manufacturer's Name	Biesheuvel Autosport	BIESHEUVEL
Address VEL ROLBEUGE	Rijksweg 37 4255 GE Nieuwendijk	ROLBEUGELS
	Netherlands	
G Phone n° + Email	0031 183 403400 LUGELSN info@biesheuvel.nl	BIESHINSettVEL Manufacturer Stamp here
Signature:	LS BIESHEUVEL	ROLBEUGELS
Name of Signatory#:	N Biesheuvel BEUGELS	BIESHEUVEL
MANUFACTURER'S AGENT: (For Safe The following Agent is authorised to	ety Cages installed by an Agent) act on the manufacturer's behalf to install t	his Safety Cage design.
Agent's Name	GB Metaal Techniek	
Address BLESHEU	Bredesteeg 2_BEUGELS	
	4255 GH Nieuwendijk	
UVEL ROLBEUGE	Netherlands	
Phone n° + Email	0031 622607952 info@rolbeugels.nl	
Instructions to the installer of the	VEL DOI BELICELS	BIESHEUVEL
UVEL ROLBEUGE	LSM BIESHEUVEL	ROLBEUGELS
PORT		

Bie	sheuvel Autosport – Rolbeugels.nl	Page

Page 7

